

Weekly Homework

(Week 11th May to 15th May 2021)

Class VI

S.N.	Homework	Subjects Integrated	Objective
1	 English holiday homework Discuss with your parents and grandparents, what did they do to spend their leisure or free time ? What kinds of games did they play? Find out and make a presentation by preparing a slideshow in the form of PPT. You can use related pictures also in your PPT to explain your topic. 	English and Computer	Students can talk with their parents and grandparents, they can spend good quality time, while talking with them, they can imagine the time how their parents and grandparents spent their free time, they can also use their computer skill by preparing their topic in the form of PPT.
2	Subject-Science		
	Dated-9/5/21		
	Class-VI Weekly Activity based Science Assignment-		
	Solve the all eight questions on the basis of your previous knowledge studied under		












topic "Fibre to Fabrics" :

1.Crossword Puzzle related to topic Fibre to Fabrics-



Across

- 4. The rearing of silkworms for obtaining silk
- 5. The largest producer of silk.
- 6. Cotton fibres are separated from the seeds by combing this process
- 7. It Yields silk fibres.

Down

1. the chief component of wool fibres

2. is a process that makes use of a single yarn to make a piece of fabric







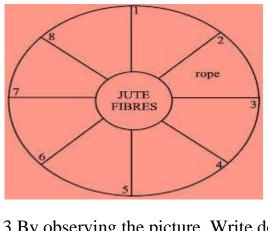




3. It is made of fibres

4. The process of removing the fleece of the sheep along with a thin layer of skin is from its body

2. What are the various articles that can be made from jute? Write down their names in the given space and also paste their picture or drawing.



3.By observing the picture ,Write down the process of manufacturing of cotton fabric from cotton.

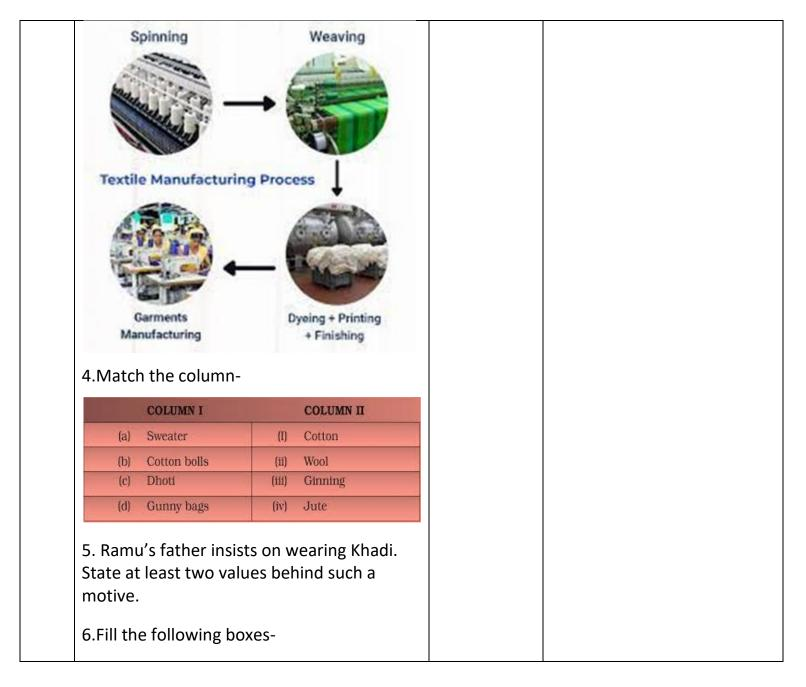












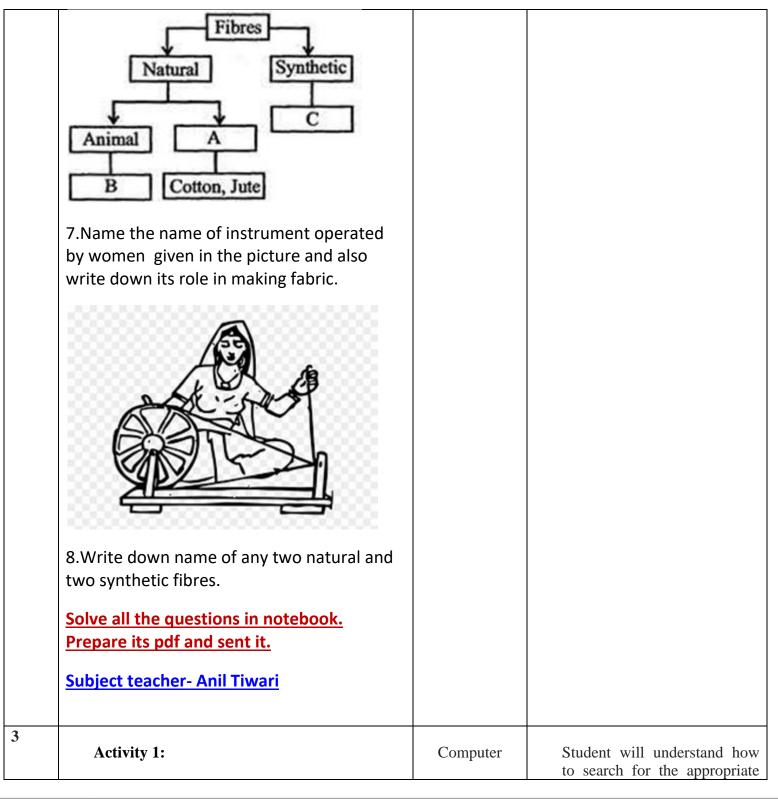






















	Write the full form of the following		image?
	1. VDU		Will apply creative thinking in preparing the poster.
	2. ALU		proputing the poster.
	3. PPM		
	4. CPS		
	5. BD		
	6. CPU		
	7. CU		
	8. LPM		
	9. USB		
	10. HDD		
	Activity 2:		
	Prepare one A3 size poster and divide into 3 sections, one for input devices, second for output devices and last for storage devices. Find out 5-5 devices of each section and paste over it with a suitable label.		
4	Study of calligraphic strokes of Devnagari and Roman alphabet (Scripts) Draw 1-10 calligraphic strokes of Devnagari and Roman alphabet(script) I will send related video in thr group	Language, Mathematics, History	Children will learn about the history of script . They can also be learn how to draw or write Devanagari and Roman alphabet .

Last Date of Homework Submission: 16 / 05 / 2021







